









# Workshop

5.-7. 4. 2022

Fast, easy and elegant solution of LIGHTSHEET on confocal Leica STELLARIS systems

#### Registration

Register as soon as possible, capacity is limited. Registration is required!

If you want to have your own samples, please provide this information when registering.



More here: www.pragolab.cz Login form here.

Dear partners, users, friends,

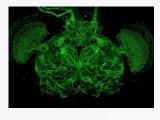
Pragolab s.r.o., Leica Microsystems and the Microscopic Core Facility at the Institute of Physiology CAS and the Institute of Molecular Genetics CAS invite you to the first Leica LIGHTSHEET workshop in the Czech Republic.

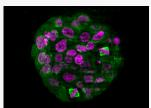
Is your focus on 3D cultures, unstained specimens, clearing organs, adherent specimens, plant specimens such as roots, leaves, cells, or do you study Drosophila melanogaster or fish model development? This unique workshop focused on preparation, scanning and analysis is just for you.


You can look forward to practical demonstrations of Leica STELLARIS systems with the DLS LIGHTSHEET module and a practical introduction of the new Leica STELLARIS FALCON platform.

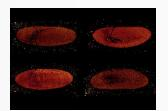
#### Where?

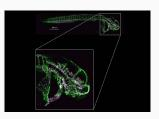
Research area Krč — Institute of Physiology CAS and Institute of Molecular Genetics CAS Vídeňská 1083 142 20 Prague 4
























## Workshop

5.-7. 4. 2022

Fast, easy and elegant solution of LIGHTSHEET on confocal Leica STELLARIS systems

#### Registration

Register as soon as possible, capacity is limited. Registration is required!

If you want to have your own samples, please provide this information when registering.



More here: www.pragolab.cz Login form here.

#### Detailed program of each sample:

Leica STELLARIS FALCON — Institute of Molecular Genetics CAS
 Practical examples: Ivan Novotný

Introduction of Leica STELLARIS platform HyD-S, tauSENSE, FLIM module Practical examples for your samples

2. Leica STELLARIS FALCON DLS — Institute of Physiology CAS
Practical examples: Andreas Fulterer

Introduction of LightSheet DLS module for Leica STELLARIS LighSheet technology and sample preparation Practical examples for your samples

### Practical examples (max. 5 person):

Place:

**Institute of Molecular Genetics CAS** System:

STELLARIS FALCON

#### 5. 4. Tuesday

09:30—11:30 UMG SLOT 1 13:00—15:00 UMG SLOT 2

#### 6. 4. Wednesday

09:30—11:30 UMG SLOT 3 13:00—15:00 UMG SLOT 4

#### 7. 4. Thursday

09:30—11:30 UMG SLOT 5 13:00—15:00 UMG SLOT 6 Place:

Institute of Physiology CAS
System:

STELLARIS FALCON LighSheet DLS

## 5. 4. Tuesday

09:30—11:30 FGU SLOT 1 13:00—15:00 FGU SLOT 2

#### 6. 4. Wednesday

09:30-11:30 FGU SLOT 3 13:00-15:00 FGU SLOT 4

#### 7. 4. Thursday

09:30—11:30 FGU SLOT 5 13:00—15:00 FGU SLOT 6